SSE Newsletter

2017 Dec.

Monthly Review

- 8 companies listed on SSE in December, of which 3 are from strategic emerging industries, specializing in automated production equipment, hydropower and mold design.
- China and the U.K. agreed to accelerate the final preparations and to review, when conditions permit, the timeline for launching the London-Shanghai Stock Connect after the 9th China-UK Economic and Financial Dialogue.
- SSE, SZSE and CSDC released rules on pre-trade risk check for capital of securities trading, which will be implemented in June 2018.
- SSE revised 5 guidelines on formatting listed companies' temporary announcement to improve the accuracy of performance disclosure.
- SSE, Peking University, Renmin University of China and East China University of Political Science and Law co-held the 6th SSE Law Forum.
- SSE signed an agreement with Shanghai Hengshan Corp. to officially rent the Astor House hotel, where the Exchange opened to business in 1990, with a plan to turn it into multiple functions, one of which being the venue to host the 2018 Capital Market Exhibition.

Market Updates

Feb Mar Apr May Jun

Jan

Jul

No. of New Listed Companies — Capital Raised through IPO (RMB bn)

Aug

Sep

Note: Unless otherwise stated, all the following graphs use the color grey to Equity Market (SSE A Share Market) represent 2016 and blue to represent 2017. December at a Glance SSE Composite & Daily Turnover **RMB** bn **Closing Price** P/E Ratio 300 3350 Gain/Loss SSE Composite 3307.2 -0.30% 17.8 3300 150 SSE 180 8647.0 -0.31% 13.8 SSE 380 5573.4 1.04% 30.4 Λ 3250 CSI 300 4030.9 0.62% 15.9 12-01 12-07 12-13 12-19 12-25 12-29 Note: as of Dec. (2017/12/29) Daily Turnover SSE Composite Monthly Turnover Market Cap. & No. of Listed Comps **RMB** tn RMB tn 1389 35 1400 6 33.11 tn 3.63 tn 1250 31 27 1100 0 Jan Feb Mar Apr May Jun Jul Aug Sep Oct Nov Dec Oct Feb Jun Jul Nov Jan Mar Apr May Aug Sep Dec Total Market Cap. (RMB tn) —O—No. of Listed Companies Monthly IPO No. of New A Share Accounts **RMB** bn mn Total number of A share accounts: 193.3 mn 5.0 30 30 1.55 mn 15 15 2.5 8 6.6 br 0

0.0

Feb

Mar

Jan

Apr May Jun

Sep

Aug

Oct

Dec

Nov

Jul

Oct Nov Dec

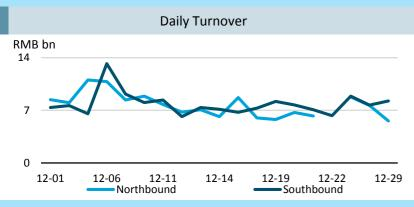
Market Data

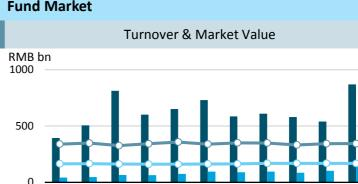


Derivatives Market (SSE 50 ETF Options)



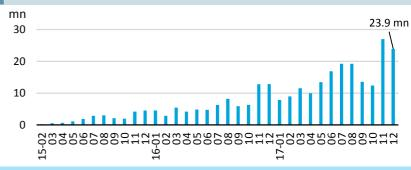
Shanghai-Hong Kong Stock Connect





Jan Feb Mar Apr May Jun Jul Aug Sep Oct Nov Dec ETF Turnover — Fund Market Value ETF Market Value Fund Turnover

Monthly No. of Contracts Traded (since launched)



Monthly Turnover RMB bn 240 120 0 Feb Oct

Jun

Jul

Aug Sep

Southbound

Nov

Dec

QFII/RQFII

	RQFII	QFII	RMB bn 700	USD bn	
December 29			700		
Quota Approved	RMB 605.06 bn	USD 97.16 bn			
Licenses Granted	196	288	350	50	
November 30					
Quota Approved	RMB 604.86 bn	USD 96.79 bn	0 2003 2005 2007 2009 2011 2013 2015	0 2017	
Licenses Granted	195	287	RQFII Quota (RMB bn) —QFII Quota (USE	-	

Jan

Mar

Apr

Northbound

May

Disclaimer

Shanghai Stock Exchange endeavors to ensure that the data and other material in this document are correct and complete, but does not accept liability for any error made or omission from this document. Shanghai Stock Exchange shall not be liable for any claims or losses of any nature, arising indirectly or directly from use of the data or material on this document. The reader of this document shall acknowledge and agree that all proprietary rights in the information received shall remain the property of Shanghai Stock Exchange. Reproduction, redistribution and transmission of any information contained in this document is strictly prohibited. Use of this document is confirmation that you have understood and accepted these terms.

Source: SSE, CSRC, SAFE, Wind Should you have any queries, please feel free to contact Mr. TF Li at <u>tfli@sse.com.cn</u>. For more information, please visit http://english.sse.com.cn/overseasinvestors/introduction/briefintro/.



Fund Market