SSE Newsletter

2018 April

Total number of A share accounts: 200.5 mn

Aug Sep

Oct Nov

Dec

Jul

Monthly Review

- 7 companies listed on SSE in April, of which 4 are from strategic emerging industries, specializing in new material, electronic components, medical equipment and electricity transmission.
- SSE launched entity investor education base.
- SSE helped Samruk-Kazyna (Kazakhstan sovereign fund) hold the investor day event in Shanghai. Nearly 400 representatives from listed companies and financial institutions attended the event.
- SSE held the member conference of the 36th Asian and Oceanian Stock Exchange Federation (AOSEF). CEOs of 15 exchanges and 70 representatives attended the conference.
- SSE, CSDC issued interim measures for transactions, settlement for collateralized tri-party bonds repo.
- SSE released SSE's Vision and Action Plan for Supporting Green Development and Promoting Green Finance (2018-2020).
- SSE held the MSCI ESG Disclosure and Rating Training. Representatives from over 220 listed companies participated in the training.

Market Updates

Note: Unless otherwise stated, all the following graphs use the color grey to Equity Market (SSE A Share Market) represent 2017 and blue to represent 2018. April at a Glance SSE Composite & Daily Turnover **RMB** bn **Closing Price P/E Ratio** 400 3400 Gain/Loss 3200 SSE Composite 3168.9 -2.73% 14.2 200 SSE 180 8304.4 -2.76% 11.5 3000 SSE 380 5429.5 -3.70% 23.0 n 2800 CSI 300 3898.5 -3.63% 13.1 4-10 4-20 4-26 4-2 4-16 Daily Turnover SSE Composite Note: as of April (2018/4/30) Monthly Turnover Market Cap. & No. of Listed Comps RMB tn RMB tn 1500 6 40 31.71 3.37 1414 30 1400 3 20 1300 0 Jan Feb Mar Apr May Jun Jul Aug Sep Oct Nov Dec Feb Mar May Jun Jul Aug Oct Nov Dec Jan Apr Sep Total Market Cap. (RMB tn) No. of Listed Companies Monthly IPO No. of New A Share Accounts mn

4.0

2.0

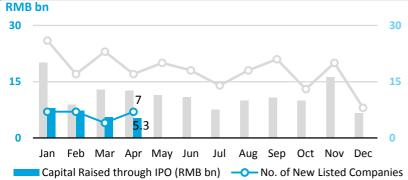
0.0

Jan

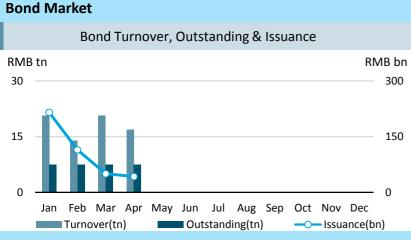
Feb

1 <u>4</u>0

Mar Apr May Jun



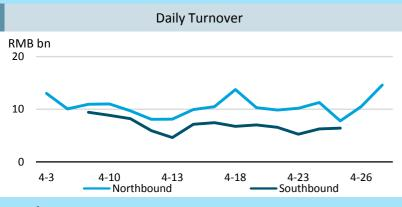
Market Data

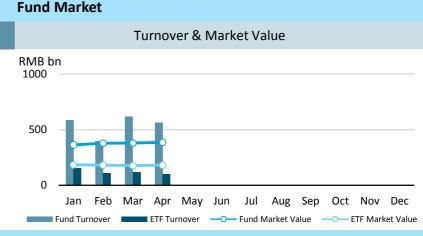


Derivatives Market (SSE 50 ETF Options)

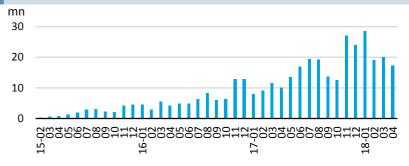


Shanghai-Hong Kong Stock Connect





Monthly No. of Contracts Traded (since launched)



Monthly Turnover RMB bn 280 140 Jan Feb Mar Apr May Jun Jul Aug Sep Oct Nov Dec

Southbound

Northbound



QFIIJ KQFII			
	RQFII	QFII	RMB bn USD bn 700 av 100
2018 April 30			100
Quota Approved	RMB 614.85 bn	USD 99.46 bn	
Licenses Granted	196	287	350 50
2018 March 30			
Quota Approved	RMB 615.36 bn	USD 99.36 bn	0 0 0
Licenses Granted	196	286	2003 2005 2007 2009 2011 2013 2015 2017 RQFII Quota (RMB bn) — QFII Quota (USD bn)

Disclaimer

Shanghai Stock Exchange endeavors to ensure that the data and other material in this document are correct and complete, but does not accept liability for any error made or omission from this document. Shanghai Stock Exchange shall not be liable for any claims or losses of any nature, arising indirectly or directly from use of the data or material on this document. The reader of this document shall acknowledge and agree that all proprietary rights in the information received shall remain the property of Shanghai Stock Exchange. Reproduction, redistribution and transmission of any information contained in this document is strictly prohibited. Use of this document is confirmation that you have understood and accepted these terms.

Source: SSE, CSRC, SAFE, Wind Should you have any queries, please feel free to contact Mr. TF Li at <u>tfli@sse.com.cn</u>. For more information, please visit <u>http://english.sse.com.cn/overseasinvestors/introduction/briefintro/</u>.

