SSE Newsletter

2018 August

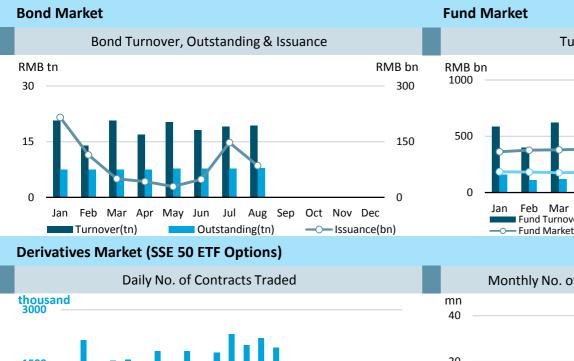
Monthly Review

- 4 companies listed on SSE in July, of which 3 are from strategic emerging industries, specializing in aerospace & Defense, pharmaceuticals and specialty chemicals.
- SSE adopted call auction mechanism for closing prices from August 20.
- SSE issued China's first 20-year local government bond on August 22.
- CSRC solicited public comments on Shanghai-London stock connect rules.

Market Updates

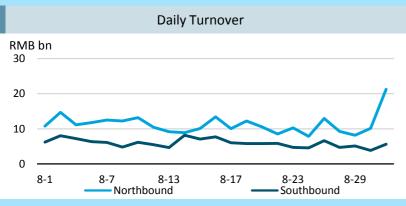
Note: Unless otherwise stated, all the following graphs use the color grey to Equity Market (SSE A Share Market) represent 2017 and blue to represent 2018. SSE Composite & Daily Turnover August at a Glance **RMB** bn **Closing Price** P/E Ratio 300 3000 Gain/Loss SSE Composite 2725.25 -5.25% 12.93 2700 150 SSE 180 7371.18 -4.19% 10.74 SSE 380 4386.90 -8.01% 18.91 0 2400 CSI 300 3334.50 -5.21% 11.94 8-1 8-13 8-29 8-7 8-17 8-23 Daily Turnover SSE Composite Note: as of August (2018/8/31) Monthly Turnover Market Cap. & No. of Listed Comps RMB tn **RMB** tn 40 1500 6 1432 С 2.87 28 97 30 1400 3 20 1300 0 Feb Mar Apr May Jun Jul Aug Sep Oct Nov Dec Jan Feb Mar Jun Jul Aug Sep Oct Nov Dec Jan Apr May Total Market Cap. (RMB tn) No. of Listed Companies Monthly IPO No. of New A Share Accounts RMB bn mn Total number of A share accounts: 207.1 mn 4.0 40 40 20 20 2.0 1.60.01 Aug Sep Oct Nov Dec Feb Mar Jul Jan Apr May Jun 0.0 Jul Oct Nov Capital Raised through IPO (RMB bn) -O-No. of New Listed Companies Jan Feb Mar Apr May Jun Aug Sep Dec

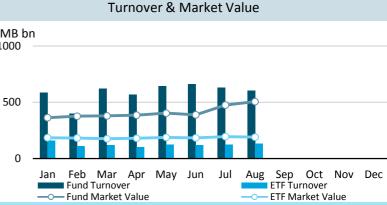
Market Data



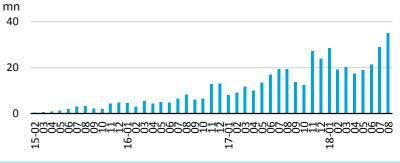


Shanghai-Hong Kong Stock Connect





Monthly No. of Contracts Traded (since launched)



Monthly Turnover RMB bn 280 140 0 Jan Feb Mar Apr May Jun Jul Aug Sep Oct Nov Dec Northbound Southbound

QFII/RQFII

	RQFII	QFII	RMB bn L 650	JSD bn 105
2018 August				100
Quota Approved	RMB 627.47 bn	USD 100.46 bn	600	95
Licenses Granted	199	287	550	90
2018 July			500	- 85
Quota Approved	RMB 622.07 bn	USD 100.46 bn	002 003 003 003 003 003 003 003 003 003	
Licenses Granted	197	287	다. 역 RQFII Quota (RMB bn) QFII Quota (USD bn)	

Disclaimer

Shanghai Stock Exchange endeavors to ensure that the data and other material in this document are correct and complete, but does not accept liability for any error made or omission from this document. Shanghai Stock Exchange shall not be liable for any claims or losses of any nature, arising indirectly or directly from use of the data or material on this document. The reader of this document shall acknowledge and agree that all proprietary rights in the information received shall remain the property of Shanghai Stock Exchange. Reproduction, redistribution and transmission of any information contained in this document is strictly prohibited. Use of this document is confirmation that you have understood and accepted these terms.

Source: SSE, CSRC, SAFE, Wind Should you have any queries, please feel free to contact Mr. TF Li at <u>tfli@sse.com.cn</u>. For more information, please visit <u>http://english.sse.com.cn/overseasinvestors/introduction/briefintro/</u>.

