### **Monthly Review**

- 2 companies were listed on SSE in March.
- On March 15, SSE organized a series of activities of "Investor Protection Promotion Month".
- On March 16, SSE held a forum on member preparation for launching Sci-Tech Innovation Board and piloting Registration-based IPO System. Around 100 principal heads of member units attended the meeting.
- On March 27, the SSE and the Luxembourg Stock Exchange signed a supplemental agreement for the Green Bond Info Channel Cooperation Agreement.

### **Market Updates**

### **Equity Market (SSE A Share Market)**

### March at a Glance

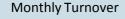
| Index         | Closing Price | Monthly<br>Gain/Loss | P/E Ratio |
|---------------|---------------|----------------------|-----------|
| SSE Composite | 3090.76       | 5.09%                | 13.96     |
| SSE 180       | 8533.62       | 4.40%                | 11.65     |
| SSE 380       | 5052.62       | 10.03%               | 19.77     |
| CSI 300       | 3872.34       | 5.53%                | 13.08     |

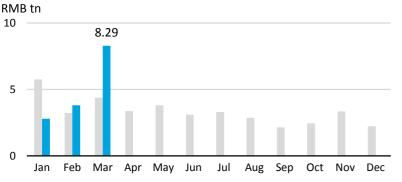
Note: as of March (2019/03/29)

# Note: Unless otherwise stated, all the following graphs use the color grey to represent 2018 and blue to represent 2019.

### SSE Composite & Daily Turnover

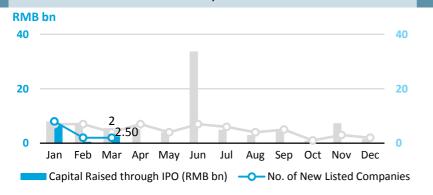




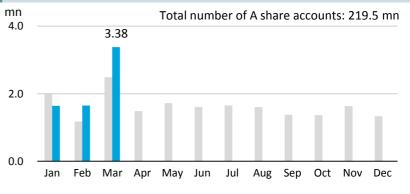


# 1457 333.65 30 Jan Feb Mar Apr May Jun Jul Aug Sep Oct Nov Dec Total Market Cap. (RMB tn) Total Market Cap. (RMB tn)

### Monthly IPO



### No. of New A Share Accounts

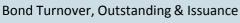



### **Market Data**

### **Bond Market**

RMB tn

30







Outstanding(tn)


### **Fund Market**

300

—O—Issuance(bn)

### Turnover & Market Value



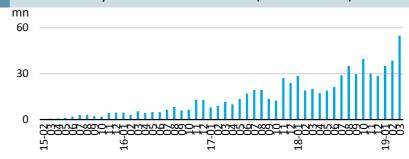


### **Derivatives Market (SSE 50 ETF Options)**

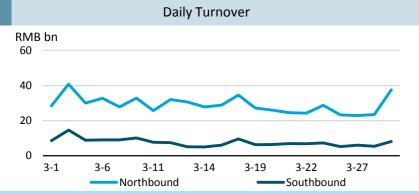
■ Turnover(tn)



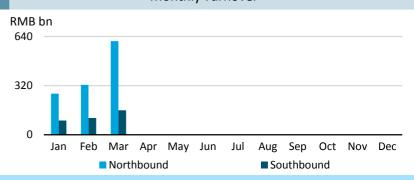
### Monthly No. of Contracts Traded (since launched)



### **Shanghai-Hong Kong Stock Connect**

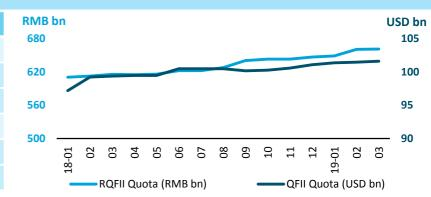


## Monthly Turnover



### QFII/RQFII

|                  | RQFII                | QFII                 |  |  |
|------------------|----------------------|----------------------|--|--|
| 2019 March       |                      |                      |  |  |
| Quota Approved   | RMB <b>660.97</b> bn | USD <b>101.60</b> bn |  |  |
| Licenses Granted | 210                  | 289                  |  |  |
| 2019 February    |                      |                      |  |  |
| Quota Approved   | RMB <b>660.47</b> bn | USD <b>101.45</b> bn |  |  |
| Licenses Granted | 209                  | 288                  |  |  |



### Disclaimer

Shanghai Stock Exchange endeavors to ensure that the data and other material in this document are correct and complete, but does not accept liability for any error made or omission from this document. Shanghai Stock Exchange shall not be liable for any claims or losses of any nature, arising indirectly or directly from use of the data or material on this document. The reader of this document shall acknowledge and agree that all proprietary rights in the information received shall remain the property of Shanghai Stock Exchange. Reproduction, redistribution and transmission of any information contained in this document is strictly prohibited. Use of this document is confirmation that you have understood and accepted these terms.

Source: SSE, CSRC, SAFE, Wind

Should you have any queries, please feel free to contact Miss. Duanping WU at <a href="mailto:dpwu@sse.com.cn">dpwu@sse.com.cn</a>. For more information, please visit <a href="http://english.sse.com.cn/overseasinvestors/introduction/briefintro/">http://english.sse.com.cn/overseasinvestors/introduction/briefintro/</a>.

