# **Monthly Review**

- 6 companies were listed on SSE main board in June, all of which are from strategic emerging industries, specializing in equipment manufacturing, chemical, mining, communication service, and etc.
- On June 13, the SSE STAR Market was officially launched.
- On June 14, the Shanghai International Center for Communication and Cooperation between Exchanges was officially established.
- On June 17, the SSE London office was officially opened.
- On June 17, the Shanghai-London Stock Connect was officially launched at the London Stock Exchange.
- On June 21, China A shares were included into FTSE Russell's Global Equity Index Series.
- On June 25, the SSE and the Japan Exchange Group held the launch ceremonies for the China-Japan ETF Connectivity respectively, with 4 SSE-JPX ETF Connectivity products listed on the SSE.

## **Market Updates**

## **Equity Market (SSE A Share Market)**

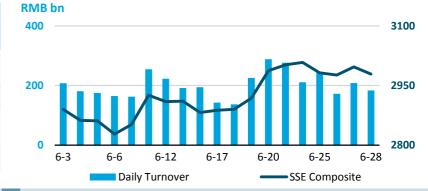
June at a Glance

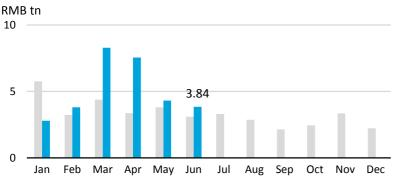
Index	Closing Price	Monthly Gain/Loss	P/E Ratio
SSE Composite	2978.88	2.77%	13.78
SSE 180	8579.41	6.02%	11.50
SSE 380	4624.52	1.06%	17.83
CSI 300	3825.59	5.39%	12.80

*Note: as of June (2019/06/28)* 

Note: Unless otherwise stated, all the following graphs use the color grey to represent 2018 and blue to represent 2019.

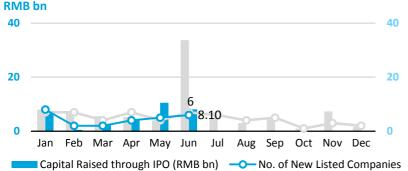
#### SSE Composite & Daily Turnover



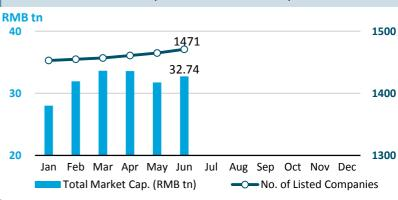


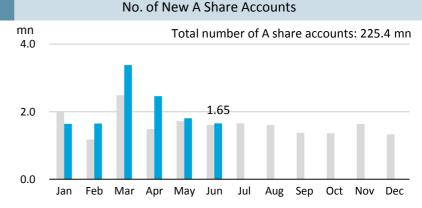
Monthly Turnover

# Monthly IPO 40



#### Market Cap. & No. of Listed Comps





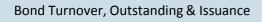
### **Market Data**

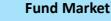
#### **Bond Market**

RMB tn

30

15





#### Turnover & Market Value







RMB bn

300

150

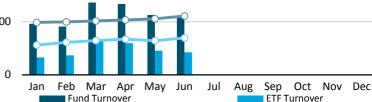
0

6-28

Oct Nov Dec

6-25

Issuance(bn)



ETF Market Value

## **Derivatives Market (SSE 50 ETF Options)**

May Jun

Mar Apr

Feb

6-3

Daily No. of Contracts Traded

thousand
6400

3200

■ Daily No. of Contracts Traded(thousand)

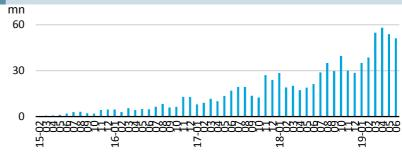
Jul Aug Sep

6-20

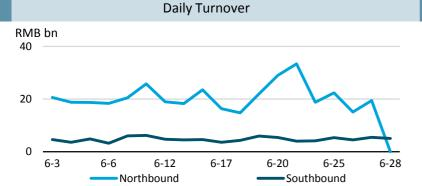
Outstanding(tn)

## Monthly No. of Contracts Traded (since launched)

Fund Market Value



## **Shanghai-Hong Kong Stock Connect**

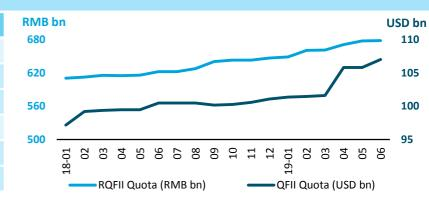


# Monthly Turnover



## QFII/RQFII

	RQFII	QFII		
2019 June				
Quota Approved	RMB <b>677.97</b> bn	USD <b>107.00</b> bn		
Licenses Granted	217	290		
2019 May				
Quota Approved	RMB <b>677.32</b> bn	USD <b>105.80</b> bn		
Licenses Granted	216	290		



#### Disclaimer

Shanghai Stock Exchange endeavors to ensure that the data and other material in this document are correct and complete, but does not accept liability for any error made or omission from this document. Shanghai Stock Exchange shall not be liable for any claims or losses of any nature, arising indirectly or directly from use of the data or material on this document. The reader of this document shall acknowledge and agree that all proprietary rights in the information received shall remain the property of Shanghai Stock Exchange. Reproduction, redistribution and transmission of any information contained in this document is strictly prohibited. Use of this document is confirmation that you have understood and accepted these terms.

Source: SSE, CSRC, SAFE, Wind

Should you have any queries, please feel free to contact Miss. Duanping WU at <a href="mailto:dpwu@sse.com.cn">dpwu@sse.com.cn</a>.
For more information, please visit <a href="mailto:http://english.sse.com.cn/overseasinvestors/introduction/briefintro/">http://english.sse.com.cn/overseasinvestors/introduction/briefintro/</a>.

