2019 August



Monthly Highlights

reached a consensus on the conditions for Hong Kong listed companies' shares with weighted voting rights (WVR) to be included for the first time in southbound trading of the stock connect. The SSE and the SZSE have amended relevant business rules, and they have respectively started soliciting opinions from the market since August 2.

Downloads

- Q&A on Operation of SSE STAR Market in First Month of Trading
 - SSE Reports on Recent Operation of Listed Companies
- Q&A on "SSE Rules for Review of Major Assets Reorganization of Listed Companies on SSE STAR Market (Draft)"

In this issue

- Monthly Highlights
- Market Updates
- Fund Raising
- Upcoming Events
- Downloads

Upcoming Events

Sep 19

Shanghai

SSE Overseas Investor Management Master Class Relations

Market Updates

SSE Main Board

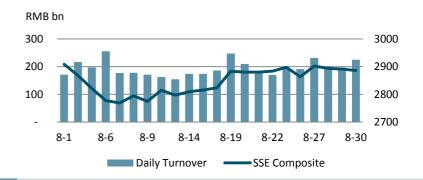
August at a Glance

Index	Closing Price	Monthly Gain/Loss	P/E Ratio
SSE Composite	2886.24	-1.58%	12.64
SSE 180	8380.37	-1.36%	10.46
SSE 380	4549.79	-0.27%	17.21
CSI 300	3799.59	-0.93%	11.87

Note: as of Aug (2019/08/30)

Note: Unless otherwise stated, all the following graphs use the color grey to represent 2018 and indigo to represent 2019.

SSE Composite & Daily Turnover



Monthly Turnover



Market Cap. & No. of Listed Comps

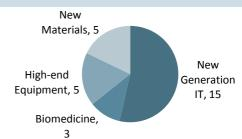


SSE STAR Market

Overview				
Listed Companies	28			
Market Cap	RMB 580 bn			
Turnover	RMB 450 bn			
After-Hours Fixed-Price Trading	RMB 970 mn			

Note: as of Aug (2019/08/30)

Sectorial Distribution



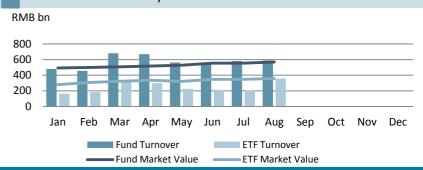
Note: as of Aug (2019/08/30)

Bond Market

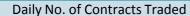
Monthly Turnover, Outstanding & Issuance



Fund Market Monthly Turnover & Market Value



Derivatives Market (SSE 50 ETF Options)



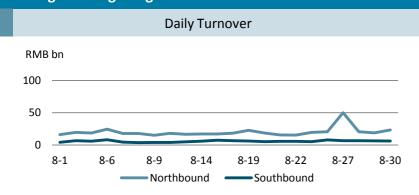


QFII/RQFII

Quota Approved & Licenses Granted

	RQFII	QFII
Quota Approved	RMB 693.3 bn	USD 111.38 bn
Licenses Granted	222	292

Shanghai-Hong Kong Stock Connect



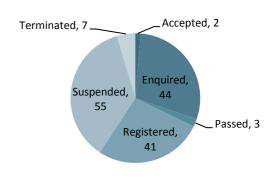


Fund Raising

Listing

		No. of Securities	Fund Raising (RMB bn)
SSE Main Board	IPO	8	3.8
	Refinancing	96	8.2
SSE STAR Market	IPO	3	4.3
	Refinancing	0	0
Bond		262	282.9

STAR Market Applications Update



Note: as of Aug (2019/08/30)

Disclaimer

Shanghai Stock Exchange endeavors to ensure that the data and other material in this document are correct and complete, but does not accept liability for any error made or omission from this document. Shanghai Stock Exchange shall not be liable for any claims or losses of any nature, arising indirectly or directly from use of the data or material on this document. The reader of this document shall acknowledge and agree that all proprietary rights in the information received shall remain the property of Shanghai Stock Exchange. Reproduction, redistribution and transmission of any information contained in this document is strictly prohibited. Use of this document is confirmation that you have understood and accepted these terms.

Source: SSE, CSRC, SAFE, Wind

Note: 2019/07/29~2019/08/30

Should you have any queries, please feel free to contact <u>rsfang@sse.com.cn</u> or <u>yhchen@sse.com.cn</u>. For more information, please visit <u>http://english.sse.com.cn/overseasinvestors/introduction/briefintro/.</u>

